SSG3000X Series RF Generator





SIGLENT TECHNOLOGIES CO.,LTD

SSG3032X SSG3021X SSG3032X-IQE SSG3021X-IQE

General Description

SIGLENT'S SSG3000X series of signal generators have a frequency range of 9 kHz to 2.1 GHz/3.2 GHz. They provide normal analog modulation such as AM, FM, and PM. They also provide pulse modulation and pulse train generator. In addition, when used with baseband generator such as SDG6000X, They can generate IQ modulated signals. With their high accuracy and pure outputs, the SSG3000X series are the right choice for R&D, education, and manufacturing.

Features and Benefits

- Frequency up to 2.1 GHz/3.2 GHz
- ✤ 0.01 Hz frequency setting resolution
- Level output from -110 dBm to +13 dBm
- Maximum level up to +20 dBm (typ.)
- Phase Noise: -110 dBc/ Hz @ 1 GHz , 20 kHz offset (typ.)
- I Level accuracy ≤0.7 dB (typ.)
- Provides AM, FM, &PM analog modulation with internal, external or Int+Ext source
- Pulse modulation, on/off ratio ≥70 dBc
- Pulse train generator (option)
- External IQ modulation with SDG6000X as the baseband IQ signal
- Je USB-power meter measurement
- 5 inch TFT capacitive touch screen, mouse and keyboard supported
- Meb browser remote control on PC and mobile terminals
- Standard interface include USB Host, USB Device (USB TMC), LAN (VXI-11, Socket, Telnet). Optional interface: GPIB

Model and Main index

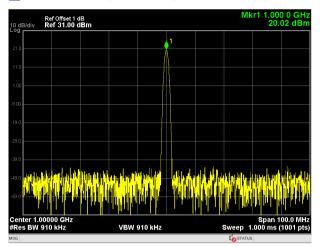
Model	SSG3032X	SSG3021X	SSG3032X-IQE	SSG3021X-IQE
Frequency Dance	CW MODE 9 kHz~3.2 GHz	CW MODE 9 kHz~2.1 GHz	CW MODE 9 kHz~3.2 GHz	CW MODE 9 kHz~2.1 GHz
Frequency Range			IQ MODE 10 MHz~3.2 GHz	IQ MODE 10 MHz~2.1 GHz
Frequency Resolution	0.01 Hz			
Amplitude Resolution	0.01 dB			
Level accuracy	0.7 dB (typ.)			
Phase noise	-110 dBc/Hz @1 GHz ,offset 20 kHz (typ.)			
Display	5 inch capacitance touch screen, RGB (800*480)			

Design Features


5 inch touch screen, keyboard and mouse support



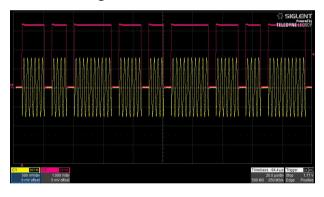
Maximum output level up to +20 dBm



In Double pulse modulation



🜆 Pulse train generator



Example for auto level control



Design Features

Power output display using USB power

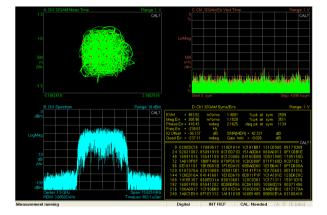
LOCAL LF MOD RF Freq 3.200 000 000 00 G	å Hz ^{Level} 0.00 dBm
Sensor Info Agilent Technologies_U2004A	Sensor State
Measurement	Level Control
Statistics	
Auto Zero Disabled ~	
☆ FREQ	LEVEL SWEEP SENSOR

Power output control using USB power sensor

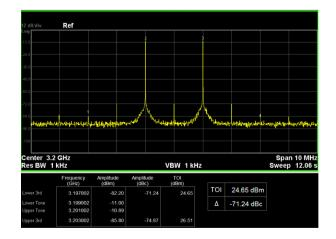
LOCAL LF MOD RF	
Freq 3.200 000 000 00 G	Hz Level - 5.04 dBm
Sensor State	5
Measurement -5.0023 dBm	Target Level -5.00 dBm
Level Limit 2.00 dBm	
Catch Range 20.00 dB	
ि ि 🖓 🛛 FREQ	LEVEL SWEEP SENSOR

External IQ modulation using the SDG6000X as the baseband source





Provides double-tone signal with IQ modulation, easily do TOI testing



SPECIFICATIONS

Specifications are valid under the following condition: The instrument is within the calibration period, has been stored between 0 and 50°C for at least 2 hours prior to use, and has been powered on and warmed up for at least 40 minutes. The specifications include the measurement uncertainty, unless otherwise noted. **Specifications:** All products are guaranteed to meet published specifications when operating temperatures from 5 to 45°C, unless otherwise noted. **Typical(typ.):** Performance deemed typical implies that 80 percent of the measurement results will meet the typical published performance with a 95th percentile confidence level at room temperature (approximately 25°C). Typical performance is not warranted and does not include measurement uncertainty. **Nominal(nom.):** This value indicate the expected mean or average performance, or an attribute whose performance is by design, such as the 50 ohm connector.

Frequency characteris	stics		
Frequency			
-	SSG3032X	CW MODE 9 kHz~3.2 GHz	
Frequency range	SSG3021X	CW MODE 9 kHz~2.1 GHz	
	SSG3032X-IQE	CW MODE 9 kHz~3.2 GHz	IQ MODE 10 MHz~3.2 GHz
	SSG3021X-IQE	CW MODE 9 kHz~2.1 GHz	IQ MODE 10 MHz~2.1 GHz
Frequency resolution	0.01 Hz		
Setting time	<5 ms (typ.), ALC ON <10 ms (typ.), ALC OFF (S&H)		
Resolution of phase offset setting	0.1°		
Frequency Band ^[1]			
Band	Frequency range	Ν	
1	9 kHz≤f≤1 MHz	0.25	
2	1 MHz <f≤250 mhz<="" td=""><td>0.5</td><td></td></f≤250>	0.5	
3	250 MHz <f≤500 mhz<="" td=""><td>0.125</td><td></td></f≤500>	0.125	
4	500 MHz <f<1000 mhz<="" td=""><td>0.25</td><td></td></f<1000>	0.25	
5	1000 MHz≤f<2000 MHz	0.5	
6	2000 MHz≤f≤3200 MHz	1	
[1] N is a factor used to help de	fine certain specifications with the document		
Frequency Reference			
Reference frequency	10.000000 MHz		
Initial calibration accuracy	<0.2 ppm		
Temperature stability	<1 ppm/year, 0°C ~50°C		
Frequency aging rate	<0.5 ppm/first year, 3.0 ppm/20 years		
Frequency sweep			
Sweep type	frequency step (linear or logarithmic step) arbitrary list		
Sweep range	full frequency range		
Sweep sheep	triangle, saw-tooth		
Sweep mode	single, continuous		
Step spacing	linear, logarithmic		
Number of points	step sweep	2~65535	
	list sweep	2~500	
Dwell time range	10 ms~100 s		
Dwell time setting resolution	0.1 ms		
Trigger source	auto, keyboard, external connector, bus		
Trig slop	positive, negative when trigger source is external		

Level characteristics

ALC modes

The SSG3000X series offer three ALC modes:

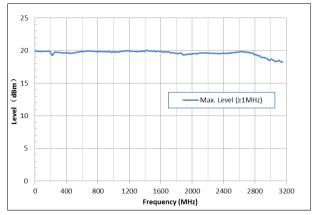
ALC STATE AUTO : The best suited ALC mode is set automatically.

ALC STATE ON: The level control loop is closed. This mode is suitable for CW, FM and PM.

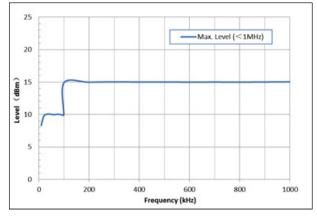
ALC STATE SAMPLE & HOLD (S&H) : At every frequency and level change, The level control loop is closed about 3 ms and the level control voltage is sampled. The level control voltage is the clamped. This mode is used internally while in ALC state AUTO for pulse modulation, AM modulation.

Level characteristics			
Level setting			
	9 kHz≤f<100 kHz	-110 dBm~+9 dBm	
Level setting range	100 kHz≤f<1 MHz	-110 dBm~+15 dBm	
	1 MHz≤f≤3.2 GHz	-110 dBm~+20 dBm	
Resolution of setting	0.01 dB		
Level of performance	range		
	9 kHz≤f<100 kHz	-110 dBm~+7 dBm	
	100 kHz≤f<1 MHz	-110 dBm~+10 dBm	
	1 MHz≤f≤3.2 GHz	-110 dBm~+13 dBm	
Level error (ALC on, t	emperature is 20 ℃ ~30 ℃)		
	+13 dBm~-50 dBm	-50 dBm~-90 dBm	-90 dBm~-110 dBm
9 kHz≤f<100 kHz	≤0.9 dB ≤0.7 dB (typ.)	≤1.1 dB ≤0.7 dB (typ.)	≤1.1 dB ≤0.7 dB (typ.)
100 kHz≤f≤3.2 GHz	≤0.7 dB	≤0.7 dB	≤1.1 dB
	≤0.5 dB (typ.)	≤0.5 dB (typ.)	≤0.7 dB (typ.)
Additional level error	ALC State Off (S&H)	<0.2 dB	
VSWR			
level ≤0 dBm, ALC State ON			
VSWR	1 MHz≤f≤3.2 GHz	≤1.8 (nom.)	
Level setting			
Level setting time	Level deviation <0.1 dB from final value range from 20 $^\circ\!\!\!C$ ~30 $^\circ\!\!\!C$, with GUI update stopped, temperature	<5 ms
	ALC state ON		<5 ms
	ALC state S&H		<10 ms
Reverse power			
Maximum permissible DC voltage	50 V		
Maximum reverse input	1 MHz≤f≤3.2 GHz		+30 dBm
power			
Level step sweep			
Sweep type	amplitude step (linear or logarithmic step)	, arbitrary list	
	full specified level range		
Sweep shape	triangle, saw-tooth		
Sweep range	the device output range		
Trigger mode	free run, single		
Step spacing	linear		
Sweep points	step sweep		2~65535
	list sweep		1~500
Dwell time setting range	10 ms~100 s		
Dwell time setting resolution	0.1 ms		
Trigger source	auto, keyboard, external connector, bus		
Trigger Slop	positive, negative		

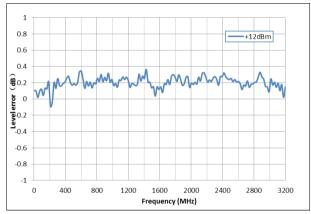
SSG3000X RF Generator datasheet



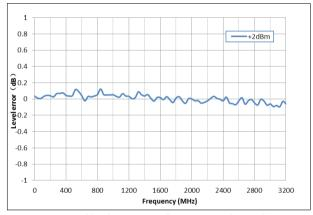
Maximum output power versus frequency, $f \ge 1 \text{ MHz}$



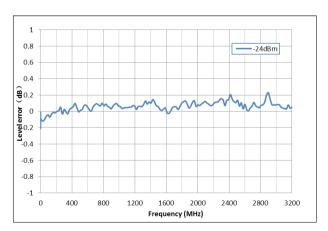
Maximum output power versus frequency, f <1 MHz



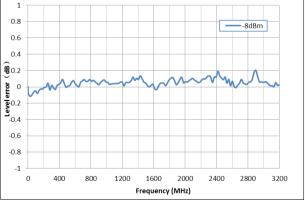
Measured level error versus frequency, Level = +12 dBm



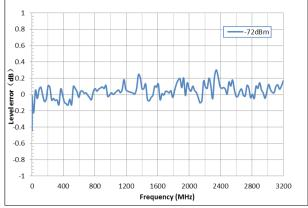
Measured level error versus frequency, Level = +2 dBm



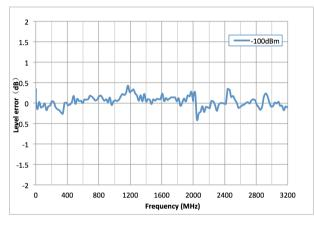
Measured level error versus frequency, Level = -24 dBm



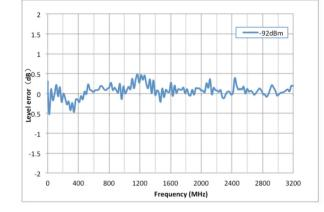
Measured level error versus frequency, Level = -8 dBm



Measured level error versus frequency, Level = -72 dBm

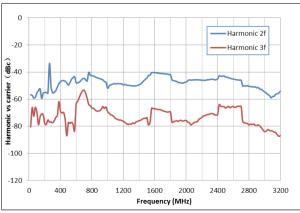


Measured level error versus frequency, Level = -100 dBm



Measured level error versus frequency, Level = -92 dBm

Spectral purity		
Harmonics	CW mod, 1 MHz <f<math>\leq3.2 GHz, Level \leq +13 dBm</f<math>	<-30 dBc
Sub harmonics	CW mod, 1 MHz <f<math>\leq3.2 GHz, offset >10 kHz Level \leq +13 dBm</f<math>	<-45 dBc
Non-harmonics	CW mod, offset>10 kHz, Level \leq +13 dBm 1 MHz <f<math>\leq1.5 GHz</f<math>	<-65 dBc
	CW mod, offset>10 kHz, Level \leq +13 dBm 1.5 GHz \leq f \leq 3.2 GHz	<-75 dBc
	CW mod, offset=20 KHz, 1 Hz measure bandwidth	
SSB Phase noise	f=100 MHz	<-118 dBc/Hz (typ.)
	f=1 GHz	<-110 dBc/Hz (typ.)
	f=3 GHz	<-105 dBc/Hz (typ.)



0 -20 - 100Mhz • 1Ghz **SSB phase noise in dBc (1Hz)** -90-100 150 170 - 3Ghz -140 -160 10 100 1000 10000 100000 1000000 10000000 Frequency offset in Hz

Measured harmonics versus carrier frequency at level \leq +13 dBm

Measured phase noise

Internal modulation	generator (LF)	
Waveforms	sine wave, square wave, saw-tooth, triangle, DC	
Frequency range	sine wave	0.1 Hz~1 MHz ^[2]
Frequency range	square wave, triangle, saw-tooth	0.1 Hz~20 kHz
Resolution of frequency setting	0.01 Hz	
Frequency error	similar with RF source	
Frequency response	sine wave <0.3 dB	
Level Offset	setting range	max (2.5 V- $\frac{1}{2}$ LEVEL, 2 V)
Level Offset	offset resolution	0.01 V
Output voltage range ^[3]	Vp at connector	1 mVpp~3 Vpp
Output voltage fallge	resolution of amplitude setting	1 mv
Output impedance	50 Ω (nom.)	

[2]When use modulation and LF simultaneously, the LF frequency range and wave type will be restricted. [3] The connector's load is 50 Ω .

LF frequency sweep

Operating mode	digital sweep in discrete steps
Step spacing	linear, logarithmic
Sweep shape	saw-tooth, triangle
Sweep direction	up, down
Sweep range	0.01 Hz~1 MHz
Trigger mode	auto, keyboard, external connector, bus
Trigger slope	positive, negative
Dwell time setting range	1 ms~ 500 s
Dwell time setting resolution	0.1 ms

Analog modulation

Simultaneous modulation					
	Amplitude modulation	Frequency modulation	Phase modulation	Pulse modulation	
Amplitude modulation		•	•	(•)	
Frequency modulation	•		×	•	
Phase modulation	•	×		•	
Pulse modulation	(•)	•	•		
•=compatible, ×=incompatible	, (•)=compatible limitations; NO	specification			
Applies to AM distortion					
Amplitude modulation					
Modulation source	internal, external, internal+exte	ernal			
AM depth setting range	0%~100%				
Resolution of setting	Resolution of setting 0.1%				
AM depth error	f-mod=1 kHz		<4% of setting+1%		
AM distortion	f-mod=1 kHz, m<30%, level<0 dBm		<3% (typ.)		
Modulation frequency response	m<80%, 10 Hz~100 kHz		<3 dB (nom.)		

WWW.SIGLENT.COM

Frequency modulation		
Modulation source i	internal, external, internal +external	
Maximum deviation	N*1 MHz (typ.)	
Resolution	0.1% of set deviation or 1 Hz, whichever is larger	
FM deviation error F	Fmod=1 kHz, internal	<(2% of setting + 20 Hz)
FM distortion	Fmod =1 kHz, deviation=N*1 MHz	<0.5% (nom.)
Modulation frequency response	10 Hz~100 kHz	<3 dB (nom.)
Phase modulation		
Modulation source i	internal, external, internal + external	
Maximum deviation	N*5 rad	
Resolution	0.1% of set deviation or 0.01 rad, whichever is larger	
ΦM deviation error	Fmod=1 kHz, internal, deviation≤ N*5 rad	<(2% of setting + 0.05 rad)
ΦM distortion F	Fmod=1 kHz, deviation≤ N*5 rad	<0.5% (nom.)
Modulation frequency response	10 Hz~100 kHz	<3 dB (nom.)
Pulse modulation		
Modulation source i	internal, external	
On/off ration	1 MHz <f<3.2 ghz<="" td=""><td>>70 dBc</td></f<3.2>	>70 dBc
Raise/fall time (10% / 90%)	10% to 90% of RF amplitude	<50 ns
Pulse repetition time	setting range	40 ns~300 s
Pulse generator		
Pulse modes s	single pulse, double pulse	
Pulse source i	internal, external	
Pulse polarity r	normal, inverse	
	setting range	40 ns~300 s
Pulse period	resolution of setting	10 ns
s Pulse width	setting range	20 ns~300 s
	resolution of setting	10 ns
Souble pulse Delay	setting range	20 ns~300 s
	resolution of setting	10 ns
#2 Width	setting range	20 ns~300 s
	resolution of setting	10 ns
Trigger modes a	auto, keyboard, external trigger, external gate trigger, bus	
Trig polarity r	normal, inverse (used in external gate trigger mode)	
Trigger Slop	positive, negative (used in external trigger mode)	
External trigger delay	140 ns~300 s	
External trigger delay resolution of setting	10 ns	
Pulse train generator (SS	SG3000X-PT)	
Number of pulses	1~2047	
Number of repetitions per pulse	1 to 65535	
Pulse on time and off time setting range	20 ns~300 s	

IQ modulation feature	(SSG3000X-IQE)
Modulate source ^[5]	External
Bandwidth	Base Band I or Q <100 MHz (typ.) RF (I+Q) <200 MHz (typ.)
Full-scale input	$\sqrt{I^2+Q^2}=0.5$ Vrms
	16QAM[5], root cosine filler (a=0.22), 5 MSps, level≤0 dBm
	10 MHz <f≤1.5 (nom.)<br="" evm≤0.7%="" ghz,="">1.5 GHz<f≤3.2 (nom.)<="" evm≤1.2%="" ghz,="" td=""></f≤3.2></f≤1.5>
EVM	QPSK, root cosine filler (a=0.22), 5 MSps, level≤0 dBm
	10 MHz <f≤1.5 (nom.)<br="" evm≤0.7%="" ghz,="">1.5 GHz<f≤3.2 (nom.)<="" evm≤1%="" ghz,="" td=""></f≤3.2></f≤1.5>

[5] In this test , the baseband IQ come from SDG6000X series .

Connectors

Front panel connectors		
	impedance	50 Ω
RF output	connector	N female
Modulation generator output	impedance	50 Ω
(LF)	connector	BNC female
Rear panel connectors		
	impedance	100 kΩ
TRIG IN / OUT	connector	BNC female
	active trigger voltage	5 V TTL
EXT MOD INPUT	impedance	50 Ω
EXT MOD INPUT	connector	BNC female
	impedance	100 kΩ
PULSE IN / OUT	connector	BNC
	input/output voltage	CMOS 3.3 V
	impedance	50 Ω
10 MHz IN	connector	BNC-female
	input power range	-5 dBm~ +10 dBm
	impedance	50 Ω
10 MHz OUT	connector	BNC-female
	input power range	>0 dBm
	impedance	50 Ω
SIGNAL VALID	connector	BNC-female
	output voltage range	CMOS 3.3 V
I INPUT	impedance	50 Ω
I INPUT	connector	BNC-female
	impedance	50 Ω
Q INPUT	connector	BNC-female
Communication Interfa	ice	
USB host	USB-A 2.0	
USB device	USB-B 2.0	
LAN	LAN (VXI11, 10/100Base, RJ-45)	

General Specification		
Display	TFT LCD, RGB (800*480), 5 inch capacitive touch screen	
Storage	internal (Flash) 256 M Byte ,external (USB storage device)	
Source	input voltage range (AC) 100 V~240 V (±10%) AC frequency supply 100 V to 240 V, 50/60 Hz; supply 100V to 120 V, 400 Hz power consumption 35 W with all function working	
Temperature	Working temperature 0 $^\circ\!\!\!C$ to 50 $^\circ\!\!\!C$, Storage temperature -20 $^\circ\!\!\!C$ to 70 $^\circ\!\!\!C$	
Humidity	0 $^{\circ}$ C to 30 $^{\circ}$ C , ≤95% relative humidity; 30 $^{\circ}$ C to 50 $^{\circ}$ C , ≤75% relative humidity	
Dimensions	W×H×D=338×113×369 mm	
Weight without package	contain IQ modulator board 4.84 kg	
Electromagnetic Compatibility and Safety		
EMC	EN 61326-1:2006	
Electrical safety	EN 61010-1:2010	

Ordering Information

Product Description	SSG3000X Signal Generator	Order Number	
Product code	Signal Generator 9 kHz~3.2 GHz	SSG3032X	
		SSG3032X-IQE	
	Signal Generator 9 kHz~2.1 GHz	SSG3021X	
		SSG3021X-IQE	
Standard configurations	quick start, an USB cable, calibration certificate, power cord		
option	pulse train generator	SSG3000X-PT	
	rack mount kit	SSG-RMK	
	USB-GPIB adapter	USB-GPIB	
	Upgrade 2.1 GHz to 3.2 GHz	SSG3000X-21BW32	
	Upgrade 2.1 GHz to 3.2 GHz (with external IQ)	SSG3000X-IQE-21BW32	

SSG3000X Series RF Generator



About SIGLENT

SIGLENT is an international high-tech company, concentrating on R&D, sales, production and services of electronic test & measurement instruments.

SIGLENT first began developing digital oscilloscopes independently in 2002. After more than a decade of continuous development, SIGLENT has extended its product line to include digital oscilloscopes, function/arbitrary waveform generators, digital multimeters, DC power supplies, spectrum analyzers, isolated handheld oscilloscopes and other general purpose test instrumentation. Since its first oscilloscope, the ADS7000 series, was launched in 2005, SIGLENT has become the fastest growing manufacturer of digital oscilloscopes. We firmly believe that today SIGLENT is the best value in electronic test & measurement.

Headquarter:

SIGLENT TECHNOLOGIES CO., LTD. Add: Bldg No.4 & No.5, Antongda Industrial Zone, 3rd Liuxian Road, Bao'an District, Shenzhen, 518101, China. Tel: + 86 755 3688 7876 Fax: + 86 755 3359 1582 Email: sales@siglent.com; Website: http://www.siglent.com/ens/

USA:

SIGLENT Technologies America, Inc 6557 Cochran Rd Solon, Ohio 44139 Tel: 440-398-5800 Toll Free: 877-515-5551 Fax: 440-399-1211 Email: info@siglent.com Website: www.siglentamerica.com

Europe:

SIGLENT TECHNOLOGIES EUROPE GmbH ADD: Liebigstrasse 2-20, Gebaeude 14, 22113 Hamburg Germany Tel: +49(0)-819-95946 Fax: +49(0)-819-95947 Email: info-eu@siglent.com Website: www.siglenteu.com Follow us on Facebook: SiglentTech



SIGLENT.FR Un site internet de DISTRAME Parc du Grand Troyes - Quartier Europe Centrale 40 rue de Vienne - 10300 SAINTE-SAVINE Tél. : 03 10 72 02 00 - infos@siglent.fr